

PRESIDENT'S OFFICE TANZANIA INVESTMENT CENTRE

AN OVERVIEW OF INVESTMENT OPPORTUNITIES IN TANZANIA



AGENDA



Q=

ISS

Ś



60 Institutions which provide support to Investment

Tanzania Investment Centre

Why Invest in Tanzania

Investment Incentives

Investment Opportunities

Conclusion



TANZANIA VISION





Tanzania aims to become an industrialized economy and logistics hub for Africa. To be a semiindustrialized country by 2025 TIC is mandated by the Government to champion the industrialization vision of the country by facilitating Investors to establish manufacturing projects.

TANZANIA INVESTMENT CENTRE



Coordinating, Promoting and Facilitating

TIC was established under the Act of Parliament No. 26 of 1997 to replace Investment Promotion Centre (IPC) of 1990.


TIC is the Primary Agency of Government for:

- **Coordinating:** Drive an Agenda, form propositions & create platform
- Encouraging: Approach and motivate domestic and foreign investors
- **Promoting:** Brand the country, build country image & unfold opportunities
- Facilitating investment: *Incorporation*, *licenses, certificates, permits,* etc.

TIC advises the Government on investment climate and policies

ONE STOP FACILITATION CENTRE

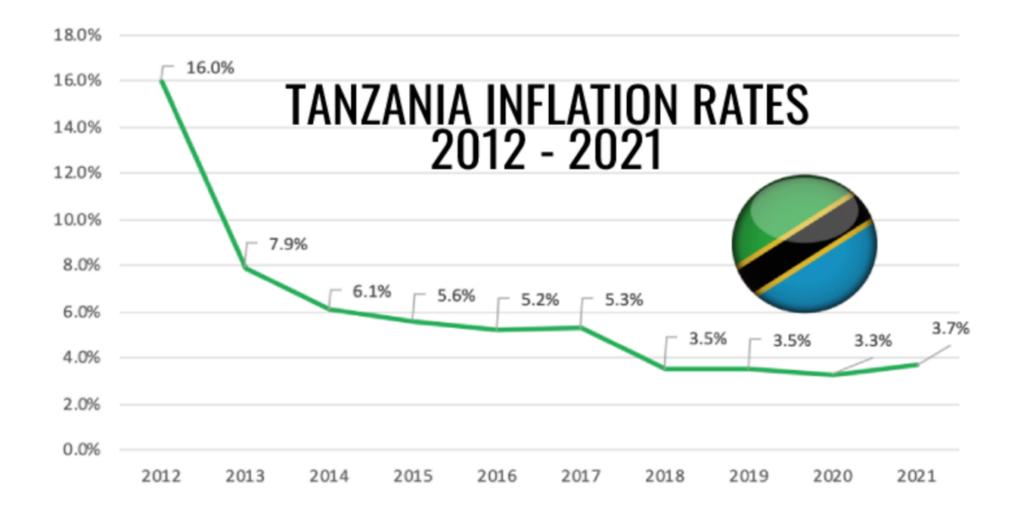




5



TANZANIA INFLATION RATES 2012 - 2021



WHY INVEST IN TANZANIA?



THE MOST FAVOURABLE ECOSYSTEM/ INHERENT ADVANTAGES:



Peace & Political Stability

 ✓ Multiparty Democracy
✓ Good governance
✓ Stable postelection
✓ No civil wars



Economic Stability

High growth-7% Low inflation-3% Resilient-7% Ave economy



Rich Natural Resources

Arable Land, Natural gas 57.54Tcf, Extractives, Tourist attractions, Labour force



Investment Guarantees

> BIT's BTA's MIGA ATIA ICSID



Strategic Location 1,424Km Coastline *Gateway to 7 EAC, SADC and COMESA *Serves 6 LLC through *3 Deep Sea Ports *3 Int Airports 3 Rail lines



Access to Markets FTA EAC: 288.2 mil. SADC: 327 mil AfCTA: Trade partners AGOA: US (6,000 items) EBA: EU China (4,000 Items) Canada Japan

INVESTMENT CATEGORIES





Minimum capital requirement Foreign investors - **USD 500,000** Local investors – **USD 50,000**

Strategic Investors

Minimum capital requirement Foreign investors - **USD 50,000,000** Local investors - **USD 20,000,000**

Special StrategicInvestors

300,000,000 Minimum capital requirement - USD

FISCAL INCENTIVES



Exemption on Project Capital goods

- Zero Import Duty on capital goods.
- Zero Import Duty on raw materials

Capital Allowance

- 1. Agriculture 100%
- 2. Mining 20% (first 5 years)
- 3. Hotels 50%
- 4. Fish farming 50%
- 5. Tourist services 50%

Tax Relief on Deemed Capital Goods

Import Duty exempted by 75%

Manufacturing of pharmaceuticals, Textile or leather products

Reduced corporate tax to 20% for the first 5 consecutive years

Depreciation Allowance

 37.5% - 5% depending on the class of the depreciable asset

Assembly of motor vehicles, tractors, fishing boats or out boat engine

 Reduced corporate tax to 10% for the First 5consecutive years

CRITERIA FOR STRATEGIC INVESTMENT





The amount of capital to be invested (normally above US\$ 50 million)



The contribution of the project in terms of creating employment opportunities



New and innovative technology to be introduced by the Prospective strategic investment project



The extent to which the Project brings capacity to manufacture products for export and the earning of foreign exchange



Whether the Investment is in the Special Economic Zone or Geographically disadvantaged regions

OTHER NON FISCAL INCENTIVES



AUTOMATIC IMMIGRATION QUOTA

01

Initially 10 expatriates during project implementation Additional based on project size and other factors

UNCONDITIONAL (FREE REPATRIATION) TRANSFERABILITY OF FUNDS

Transfer of funds is allowed through any authorized bank in freely convertible currency of:

• Net profits,

02

- Repayment of foreign loans,
- Royalties,
- Fees charges in respect of foreign technology,
- Remittance of proceeds and
- Payment of emoluments, etc.

AGRICULTURE AND AGRO - PROCESSING



Agriculture & Agro - Processing

(Fruits & Vegetable, Tea, Cashew nut, Floriculture, Pulses, Cassava, farming & processing)

- Rehabilitation and expansion of existing processing Industries.
- ✤ Joint Venture with existing Processors.
- Construction and operation of New Processing Industries.
- Construction of Industrial Parks











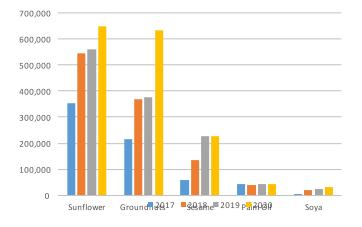
EDIBLE OIL



Key facts

- Imports: US\$83.19 million (2018)
- Annual Demand: 600,000 tones
- ✤ Annual Supply: 180,000 tones
- Current Gap: 420,000 tones
- Demand forecast: 700,000 tones (2030)
- Imports between 55 and 70 per cent

OIL SEEDS PRODUCTION PER SEED TYPES (TONS) FROM 2017-2020



Source: Min of Agric.

- Tanzania ranks 10th & 2nd on sunflower production in the world and Africa respectively
- Large scale farming of oil seeds to address supply gap
- Establishment of oil seeds processing facilities
- Establishment of refineries.

COTTON AND TEXTILE



Key facts

- Seed cotton yield: 283,600 (five years average).
- ✤ 80% of produced cotton exported in raw form.
- Low cost labour.

- Value addition from field to factory
- Ginning, spinning and weaving
- Textile
- Garments



SUGAR PRODUCTION



- Current Sugar Demand- 655000Mt per year
- Industrial sugar DD- 165000Mt
- Total local sugar production 370000Mt
- Highest average cane yields in the world, at 120 tons/ha (good soils and climate).
- Rainfall and generous rivers and best irrigation potential.
- Suitable Soil and topography.
- Per capita consumption to increase
- High increase in demand relative to supply capacity





LIVESTOCK AND LEATHER INDUSTRY



Key Facts

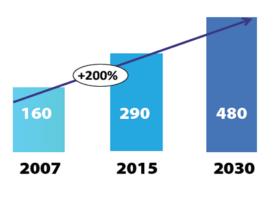
- 2rd largest livestock in Africa (2020)
- Potential for 4.0Mil hides and 6.1Mil skins, annually.

LIVESTOCK	PROJECTED BASELINE POPULATION (Mil.in 2020)
Cattle	33.9
Goats	24.1
Sheep	8.5
Pig	3.2
Poultry	87.7

Opportunities Raising & Fattening Live animal Trading Slaughtering **Meat Processing Leather Processing**

Retailing & Marketing

Projected Demand for Local Meat (,000Tons)





FISHING AND AQUACULTURE



Key facts

- Freshwater coverage: 54,337sq.km (6.1 % of surface area)
- Territorial Sea: 64,000 sq.km.
- Exclusive Economic Zone (EEZ): 242,000sq.km
- Coastline: 1,424 km along Indian Ocean.

Investment Opportunities


- Fishing ports and fishing in the EEZ.
- Fish processing and fishing boat building yards.
- Commercial fish farms in marine and freshwater areas.

vestment Opportunities

ENGINEERED WOOD PRODUCTS



- Laminated Veneer Lumber (LVL) ...
- ✤ Laminated Strand Lumber (LSL) ...
- Oriented strand board (OSB) ...
- Plywood. ...
- Medium density fiberboard (MDF) ...
- Composite board. ...
- Cross-laminated timber (CLT)









MINING AND METALS



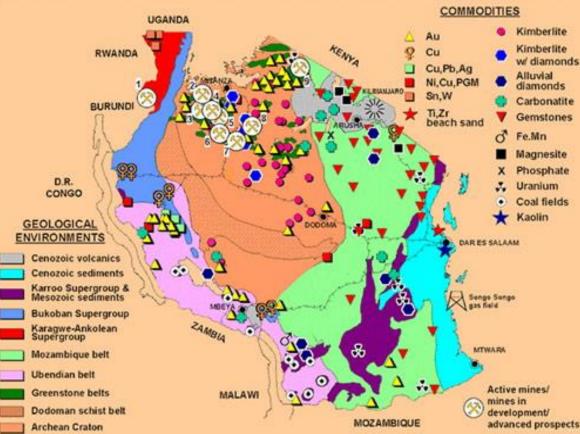
Key facts and Figures

- Sector growth rate: 12.2% in 3rd qtr 2021 (growth was mainly due to an increase in production of gold, coal and gypsum)
- Gold production attributed to the growth rate that increased to 14,915 kg in the third quarter in 2021 from 13,698 kg in the corresponding quarter in 2020.

Source : National Bureau of statistics.



Geological Map of Tanzania





6

A DESCRIPTION OF THE PARTY OF

PHARMACEUTICALS AND MEDICAL EQUIPMENT

Key facts

- Population 61,741,120mil. (NBS 2022 Census) with growth rate of 3.2%
- ✤ 26.3% of the population <15 years</p>
- ✤ 53.2% between 15-64 years old
- ✤ 3.1% of the population is aged 65 years and above. (The Economic Survey 2019)
- Pharmaceutical & Medical devices Imports: Btwn 85% 94%
- Foreign currency spent Annually: US \$0.8bn 1bn
- Local Market (Through MSD as well as directly to private health facilities)
- EAC and SADC market

Investment

- Manufacturing of medicines, medical supplies, laboratory/supplies
- Institutions for training industrial pharmacists



REAL ESTATE AND COMMERCIAL BUILDING

Key facts

- Population: 61,741,120mil (NBS 2022 Census.)
- Demand for modern housing is increasing
- Growth rate of 4.6 percent in the third quarter in 2021 (NBS).
- Growth was attributed due to demand for accommodation especially in urban areas.

Investment Opportunities

- Housing estates
- Residential apartments
- Office buildings
- Conference and banquet facilities
- Shopping malls
- Movie theatres and entertainment facilities
- Real estate properties
- Industrial Parks

INFRASTRUCTURE NETWORK



Key Facts

- Tanzania Railway Limited (TRL) with 2,706km and Tanzania-Zambia Railway Authority (TAZARA) with 970 km.
- ✤ Power generation grows at 10–15% per year, with only 24% coverage and total installed capacity of 1,300 MW.
- ✤ The Government plans to generate more than 10,000 MW in 2025. Medium Target is 5,000MW by 2020.



- ✤ Airport, Rail and Port construction/rehabilitation projects in PPP model.
- ✤ Power generation sector using hydro, natural gas, coal, uranium and renewable resources.
- Inland container depots and extended railway lines.

AUTOMOTIVE INDUSTRY

- Assembly plants for Motor vehicles, tractors, passenger cars, light commercial vehicles, heavy trucks, buses, vans, and motor cycles.
- Installation of manufacturing facilities for spare parts.
- Commercialization of Tanzania Automotive Technology Centre (Nyumbu).
- Revamping General Tyre Company-Arusha



TOURISM AND LEISURE INDUSTRY



Average length of stay: 10-11 days. Average Expenditure per tourist: US\$355 (package tours) and US\$247 (non package tours)

Key facts

- ✤ 22 National Parks,
- ✤ 32 Game Reserves,
- 44 Game Controlled Areas,
- ✤ 4 Ramsar/Wetland Sites,
- 33 Wildlife Management Areas,
- 20 Nature Reserves


Investment Opportunities

- Tourist Hotels, Beach tourism, cultural and historical sites
- Golf courses and eco-tourism facilities
- Leisure parks
- Conference tourism facilities
- Air/ground transport
- Tour operations
- Trophy hunting and Photographic



NGORONGORO CRATER





SERENGETI NATIONAL PARK WITH ANIMAL MIGRATION







CONCLUSION POTENTIAL INVESTORS ARE CORDIALLY WELCOME TO INVEST IN TANZANIA

THANK YOU FOR YOUR ATTENTION!

EXECUTIVE DIRECTOR

Tanzania Investment Centre (tic) P.O. Box 938, DAR ES SALAAM Tel: +255 22 2116328-32 / Fax: +255 22 2118253 Email: info@tic.go.tz Website: www.tic.go.tz